

Edward Devotion School - Lower

K-8 Family Survey Spring 2018



Report created by Panorama Education



Summary

Topic Description	Results	Comparison	
Communications	61% ▲ 16 since last survey	57 %	K - 8 Brookline Public Schools
District Climate	63% • 2 since last survey	60% 60%	K - 8 Brookline Public Schools
Family Engagement	44% • 6 since last survey	44% 44%	K - 8 Brookline Public Schools
School Climate	73% ▼2 since last survey	71% 71%	K - 8 Brookline Public Schools
School Fit	70% ▼4 since last survey	66% 66%	K - 8 Brookline Public Schools
School Safety	59% ▼7 since last survey	57% 57%	K - 8 Brookline Public Schools

172 responses



Communications

Your average Change
61%

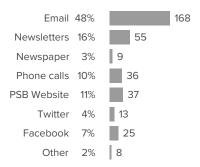
172 responses since last survey

K - 8 Grouping average: **57%** K - 8

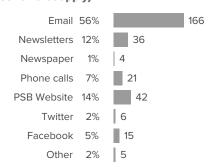
District average: **57%** Brookline Public Schools

How did people respond?

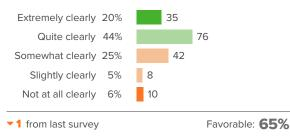
Q.1: What is the best way for the school/district to stay in communication with you? (check all that apply)



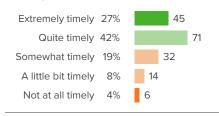
Q.2: Of the following, which source do you use the most to get information about the school/district? (check all that apply)



Q.3: How clearly do this school's leaders identify their goals for the school?



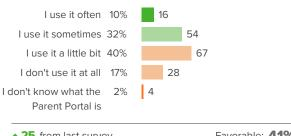
Q.4: How timely is the feedback that teachers at this school provide to students about their learning?



▲1 from last survey Favorable: **69%**

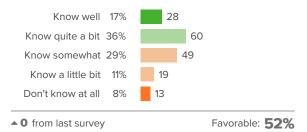


Q.5: To what extent do you use the Parent Portal to access information about your child's academic progress?

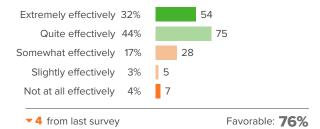


▲ 25 from last survey Favorable: 41%

Q.6: To what extent do you know how your child is doing in school before you receive his or her report card or progress report?



Q.7: How effectively do this school's leaders communicate important information to families?





District Climate

Your average Change

63%

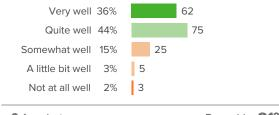
2
since last survey

K - 8 Grouping average: **60%** K - 8

District average: **60%** Brookline Public Schools

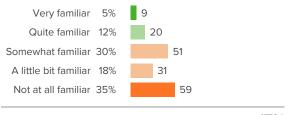
How did people respond?

Q.1: How well do district leaders communicate important information to parents/guardians?



▲ 0 from last survey Favorable: **81%**

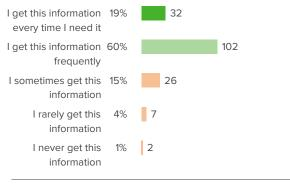
Q.2: How familiar are you with the Public School of Brookline's four district-wide goals?



▲ 3 from last survey

Favorable: 17%

Q.3: How consistently are you able to get information about district events or news when you need it?



▲ 5 from last survey

Favorable: **79%**

Q.4: How successful are district leaders in supporting schools to provide high quality education to students?



▲ 0 from last survey

Favorable: 73%



Family Engagement

Your average Change

K - 8 Grouping average:

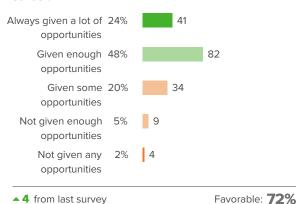
District average: 44% Brookline Public Schools

How did people respond?

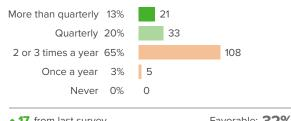
172 responses

Q.1: To what extent are parents/guardians given opportunities to be meaningfully involved at this school?

since last survey



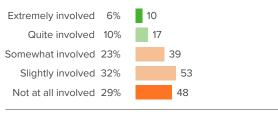
Q.2: How often do you meet in person with teachers at your child's school?



▲ 17 from last survey

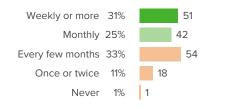
Favorable: 32%

Q.3: How involved have you been with parent groups at this school?



▲ 0 from last survey Favorable: 16%

Q.4: In the past year, how often have you visited your child's school?



▲ 5 from last survey

Favorable: 56%



School Climate

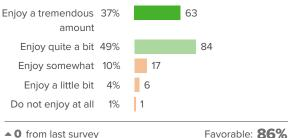
Your average Change since last survey 172 responses

K - 8 Grouping average:

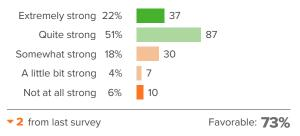
71% District average: Brookline Public Schools

How did people respond?

Q.1: To what extent do you think that students enjoy going to this school?

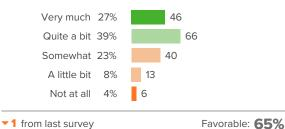


Q.2: How strong is this school's sense of community?

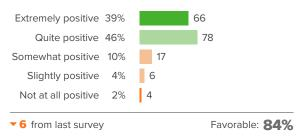


▲ 0 from last survey

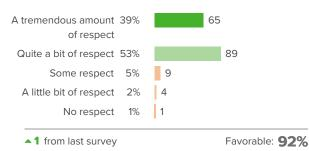
Q.3: To what extent is your child engaged in appropriately challenging levels of academics at this school?



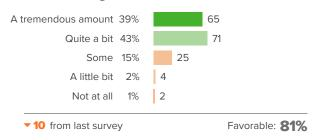
Q.4: How positive is the culture of this school?



Q.5: How respectful are the relationships between staff and students at this school?

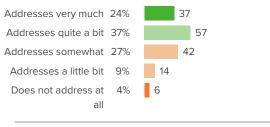


Q.6: How much does this school value the diversity of students' backgrounds?





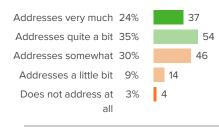
Q.7: To what extent does this school address matters related to students' socioeconomic status?



▲1 from last survey

Favorable: 60%

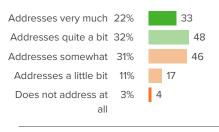
Q.8: To what extent does this school address matters related to students' race/ethnicity?



▼6 from last survey

Favorable: 59%

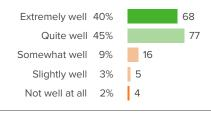
Q.9: To what extent does this school address matters related to students' disabilities?



▼ 10 from last survey

Favorable: 55%

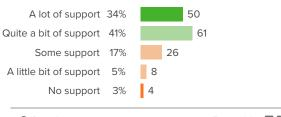
Q.10: How well do teachers and administrators at this school create a school environment that helps students learn?



▼1 from last survey

Favorable: 85%

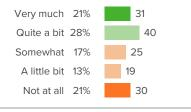
Q.11: When struggling with academics at school, to what extent does your child receive the support needed to be successful?



▲ 0 from last survey

Favorable: 74%

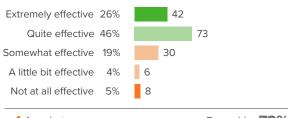
$\mathbb{Q}.12$: How well does homework at this school support learning in the classroom?



8 from last survey

Favorable: 49%

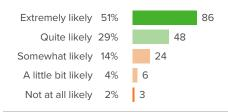
Q.13: How effective is this school's leader in promoting the learning and growth of all students?



▼ 4 from last survey

Favorable: 72%

Q.14: If a friend were looking for a school to send their children to, how likely would you be to recommend this school to them?



▼ 2 from last survey

Favorable: 80%



School Fit

Your average Change
70%

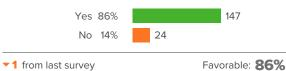
172 responses since last survey

K - 8 Grouping average: **66%** K - 8

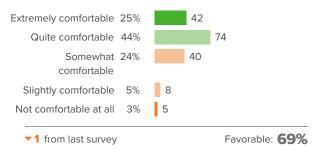
District average: **66%** Brookline Public Schools

How did people respond?

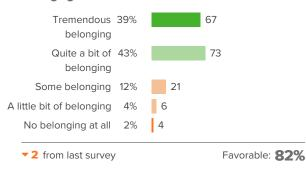
Q.1: Does your child have a close relationship with at least one adult at this school?



Q.2: How comfortable is your child in asking for help from adults at this school?



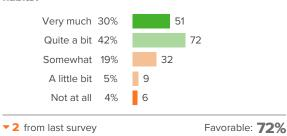
Q.3: To what extent does your child feel a sense of belonging at this school?



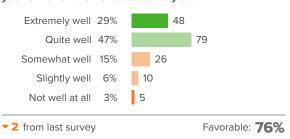
Q.4: Given your child's cultural background, how good a fit is this school?



Q.5: To what extent have teachers at this school helped your child to develop effective work and study habits?

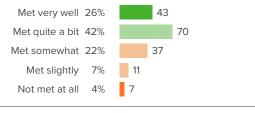


Q.6: How well do you feel this school is preparing your child for the next academic year?





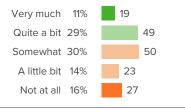
Q.7: To what extent are your child's individual learning needs met at this school?



▼ 2 from last survey

Favorable: 67%

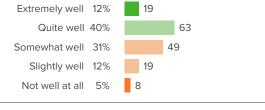
Q.8: To what extent does your child participate in extracurricular activities at this school?



▼ 17 from last survey

Favorable: 40%

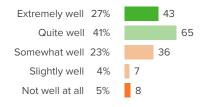
Q.9: How well do the extracurricular activities offered at this school match your child's interests?



▼ 2 from last survey

Favorable: 52%

Q.10: How well does the overall approach to discipline at this school work for your child?



▼ 9 from last survey

Favorable: 68%



School Safety

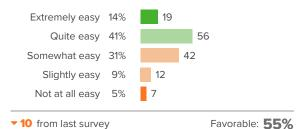
Your average Change 59% since last survey 172 responses

K - 8 Grouping average:

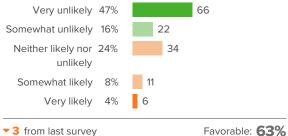
57% Brookline Public Schools District average:

How did people respond?

Q.1: If a student is bullied at this school, how easy is it for a child to get help from an adult?



Q.2: How likely is it that someone from this school will bully your child online?



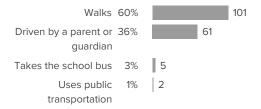
▼3 from last survey



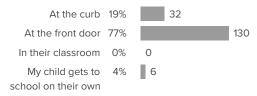
School arrival

How did people respond?

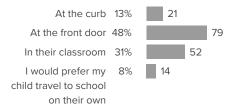
Q.1: How does your child typically get to school?



Q.2: When you/a guardian brings your child to school, where do you typically drop your child off?



$\mathbb{Q}.3$: How would you prefer your child be dropped off at school?





Other questions

How did people respond?	

Q.1: Please select the grade level(s) that your child(ren) is/are in at this school this year.